



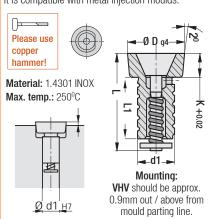
Code: VHV

Venting Valve for High Pressure

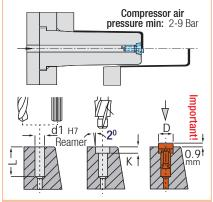
- Metal Injection gas venting & pneumatically activated ejector.
- 2º conical head / mounting with special reamer.

Mounting: It should be provided with special reamer **(VHR)** and should be approx. 0.9mm out / above from mould parting line.

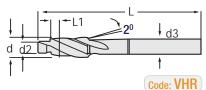
It is compatible with metal injection moulds.



Order	D	d1	K	L1	L
VHV.08	8	6	5	8	16
VHV.12	12	8	5	13	21
VHV.16	16	10	6	14	22



Special Reamer for "VHV" Valve



Order	d	d2	d3	L1	L
VHR.08	8	6	10	5	69
VHR.12	12	8	12	5	100
VHR.16	16	10	12	6	122



"in vacuumed objects"



Air Venting Valve

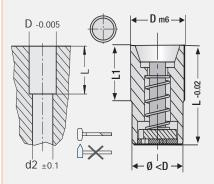
Code: KHV

It is the most suitable method for dissolving vacuum during injection. **In wide and narrow walled objects;** it continues to discharge compressed air by vacuum in mould. All casing and machined surfaces have been produced from stainless steel.

In comparison with PHV (pinned type), the shorter length is advantageous.

Compressor air pressure min: 3-10 Bar Material: 1.4034 Hardness: 52-55 HRC

Max. temp.: 150⁰



Order	D	L	L1	d2	
KHV.06	6	12	7	3.5	
KHV.08	8	15	9	5	
KHV.10	10	20	13	6	
KHV.12	12	25	15	8	
KHV.16	16	30	17.5	8	
KHV.20	20	30	19	10	
KHV.25	25	30	19	12	
KHV.30	30	30	27.5	15	

"in high and deep objects"



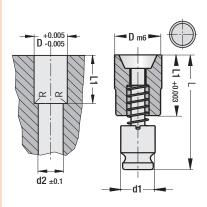
Air Venting Valve with Pin

Code: PHV

It is the most efficient air venting product. It is especially ideal for deep and large moulds. **In mounting;** please use the copper or rubber hammer and bronze wedge.

Compressor air pressure min: 2-9 Bar Material: 1.4031 Hardness: 52-55 HRC

Max. temp.: 150⁰



Order	D	L	L1	d1	d2	R
PHV.08	8	28	11	6	7	01
PHV.10	10	28	11	7	8	01
PHV.12	12	30	11	8	9	02
PHV.16	16	43	20	10	14	02
PHV.18	18	43	20	10	14	03
PHV.20	20	43	20	10	16	03
PHV.25	25	60	20	16	16	04

G